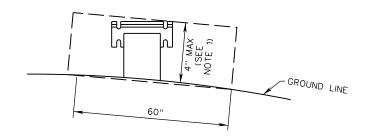
NOTES:

SPECIFICATION

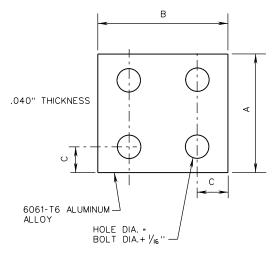
REFERENCE

700

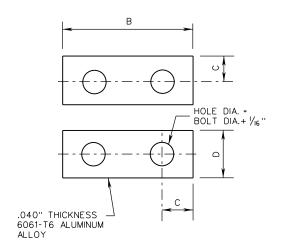
- 1. 4" MAXIMUM PROJECTION WHEN MEASURED ABOVE A 60" CHORD ALIGNED RADIALLY TO THE CENTERLINE OF THE HIGHWAY AND CONNECTING ANY POINT, WITHIN THE LENGTH OF THE CHORD, ON THE GROUND SURFACE ON THE OTHER SIDE.
- 2. SEE STANDARD SSP-VIA FOR SHIM DETAIL.



METHOD TO DETERMINE MAXIMUM PROJECTION OF FOUNDATION STUB POST







ALTERNATE BOLT KEEPER PLATE

BOLT KEEPER PLATE DATA

POST SHAPE	A	В	O	D
S3 x 5.7	5 ½"	4 1/2"	1/2''	1''
W4 × 13	7 ¾"	5 ½"	3/4''	1 1/2"
W6 × 12	7 ½"	7''	3/4''	1 1/2"

a copy of the original sealed and signed drawing is on file in the central office. $VA\ SIGN\ STRUCTURE$

INSTALLATION DETAILS

VIRGINIA DEPARTMENT OF TRANSPORTATION

****VDOT

ROAD AND BRIDGE STANDARDS

REVISION DATE 01/15

SHEET 4 OF 4 1322.13