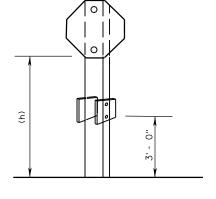
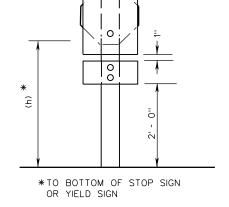


\* 2'MINIMUM FOR MEDIANS OVER 10'IN WIDTH. 12"
FOR MEDIANS 10'OR LESS IN WIDTH UNLESS SHOWN OTHERWISE ON THE PLANS.

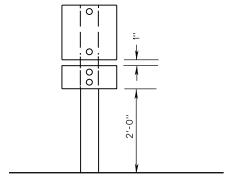
SINGLE POST MEDIAN INSTALLATIONS



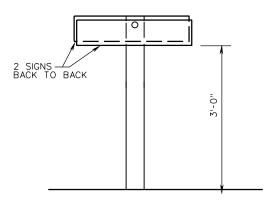


ONE WAY SIGNS ON EXIT RAMPS WITH STOP SIGN

STOP OR YIELD SIGNS AND DO NOT ENTER SIGN AT EXIT RAMPS



WRONG WAY SIGN AND DO NOT ENTER SIGN ON EXIT RAMPS



ONE WAY SIGNS ON EXIT RAMPS

**SPECIFICATION** REFERENCE

SQUARE TUBE SIGN POST

VIRGINIA DEPARTMENT OF TRANSPORTATION

**\**VDOT

ROAD AND BRIDGE STANDARDS

REVISION DATE 6-15-09

SHEET 3 OF 3

1321.12

700